


Sorted on Laps Brad Balles Races & Driver School

Group 5 Students

Eagles Canyon Raceway 2.750 miles

G5 OW - Race 2 (Practice Starts)

9/9/2023 17:43



Race (12:00 Time) started at 18:18:03

Pos	No.	Name	Vehicle-Year/Make/Model	Color	Class	Group	Laps	Total Tm	Best Tm	In Lap
1	83	Jim Hernandez	1969 Lynx B		Student	5	4	13:12.489	2:39.557	4
2	25	Chad Knibbe	1969 Lynx Lynx	Yellow	Student	5	4	13:12.876	2:39.890	4
3	99	Darrell Sargent	1972 Treuhaft Model FV	Gold	Student	5	4	13:18.447	2:44.840	4
4	18	JD Barnes	1968 Zink C4	cream /maron	Student	5	4	13:19.523	2:46.043	4
5	49	Bill Hale	1958 Lola Mark 1	silver	Student	5	4	13:49.853	3:08.085	4
6	17	Andy Franklin	FV Formcar	Silver	Student	5	4	13:54.567	3:13.959	4
7	91	Mike Bierwiler	1965 Autodynamics F/V	Silver/ red	Student	5	4	13:56.916	3:13.701	4

Margin of Victory Avg. Speed Best Lap Tm **Best Speed** Best Lap by 0.387 49.969 2:39.557 62.047 83 - Jim Hernandez Chief Steward - Cathy Barnard Orbits

Safety Steward - Berkeley Merrill Regulations Chief - Steven Coleman

Licensed to: Corinthian Vintage Auto Racing

www.mylaps.com

Printed: 9/9/2023 6:32:18 PM



Brad Balles Races & Driver School

Race (12:00 Time) started at 18:18:03

Group 5 Students

Eagles Canyon Raceway 2.750 miles

Time of Day


Diff

G5 OW - Race 2 (Practice Starts)

Lap

Lap Tm

Lap



Diff

Lap Tm

Lap	Lap Tm	Diff	Time of Day
(83) Jim Herr	nandez		
1	3:57.010	+1:17.453	18:22:00.327
2	3:25.422	+45.865	18:25:25.749
3	3:10.500	+30.943	18:28:36.249
4	2:39.557		18:31:15.806
(25) Chad Kn	ibbe		
1	3:52.155	+1:12.265	18:22:00.705
2	3:25.166	+45.276	18:25:25.871
3	3:10.432	+30.542	18:28:36.303
4	2:39.890		18:31:16.193
(99) Darrell S	argent		
1	3:55.973	+1:11.133	18:22:00.054
2	3:26.265	+41.425	18:25:26.319
3	3:10.605	+25.765	18:28:36.924
4	2:44.840		18:31:21.764
(18) JD Barne	es		
1	3:47.952	+1:01.909	18:22:01.377
2	3:25.071	+39.028	18:25:26.448
3	3:10.349	+24.306	18:28:36.797
4	2:46.043		18:31:22.840
(49) Bill Hale			
1	3:48.613	+40.528	18:22:05.985
2	3:21.560	+13.475	18:25:27.545
3	3:17.540	+9.455	18:28:45.085
4	3:08.085		18:31:53.170
(17) Andy Fra	nklin		
1	3:50.360	+36.401	18:22:01.041
2	3:26.112	+12.153	18:25:27.153
	3:16.772	+2.813	18:28:43.925
3	3.10.112		
3 4	3:13.959		18:31:57.884
4	3:13.959		18:31:57.884
	3:13.959	+34.877	18:31:57.884 18:22:04.851
4 (91) Mike Bie	3:13.959 rwiler	+34.877 +10.733	
4 (91) Mike Bie	3:13.959 rwiler 3:48.578		18:22:04.851

Chief Steward - Cathy Barnard	Orbits
Safety Steward - Berkeley Merrill	

Licensed to: Corinthian Vintage Auto Racing

www.mylaps.com

Printed: 9/9/2023 6:32:32 PM

Regulations Chief - Steven Coleman



Brad Balles Races & Driver School

Lapchart

Group 5 Students


Bill Hale (49)

Eagles Canyon Raceway 2.750 miles

G5 OW - Race 2 (Practice Starts)

Race (12:00 Time) started at 18:18:03

9/9/2023 17:43



Competitors	Laps						
		0	1	2	3	4	
Jim Hernandez (83)	1	83	99	83	83	83	_
Darrell Sargent (99)	2	99	83	25	25	25	
Chad Knibbe (25)	3	25	25	99	18	99	_
Andy Franklin (17)	4	17	17	18	99	18	_
JD Barnes (18)	5	18	18	17	17	49	_
Mike Bierwiler (91)	6	91	91	49	49	17	_

Chief Steward - Cathy Barnard Orbits

Safety Steward - Berkeley Merrill Regulations Chief - Steven Coleman

www.mylaps.com

Licensed to: Corinthian Vintage Auto Racing

Printed: 9/9/2023 6:32:47 PM